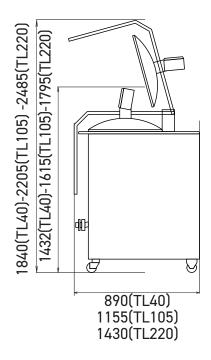
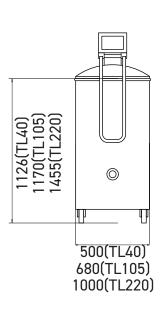
# TRADILEVAIN

- ✓ Starter uniformity and stability
- ✓ Simple usage and easy cleaning
- ✓ Stainless steel structure and exterior
- ✓ Exclusive mixing system



From 40 to 220 litres per cycle









# Control panel

Control panet
Controls and configures the mixing,
fermentation and conservation cycles.
Informs the user about how cycles are progressing.



### Two draining outlets.

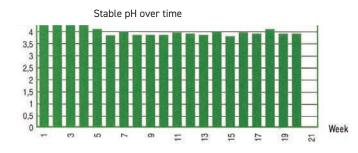
The upper outlet tap retains a minimum starter safety volume.
The lower outlet allows complete draining.



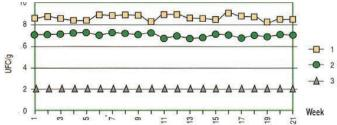
**Exclusive mixing system.**Programmed to ensure ideal agitation. The immersed helix also reduces cleaning and maintenance operations to a minimum.



Watertight lid Fitted with a removable hermetic seal, the Tradilevain ensures a high degree of stability in the sourdoughstarter.



### Stable microbial balance over time



FEATURES	TL40	TL105	TL220	
Usable capacity in litres	40	105	220	
Tank capacity in litres	80	210	450	
Motor power in kW	1.6	3.6	6.25	
Net weight in kg	200	290	420	

# CHOICES

Power supply	230V three-phase	230V three-phase	230V three-phase
	400V three-phase	400V three-phase	400V three-phase